

MORE ECONOMIC

• Cut fuel consumption and operating costs with variable engine control.

MORE PRODUCTIVE

• Carry more tools and materials and stay on the job longer with dual 270kg/470kg (restricted/unrestricted) basket capacity.

MORE ACCESS

• Get full access in every direction with 360-degree stepless rotation.

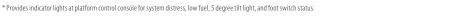
SMART DESIGN

• Reduce maintenance with DuraTough turntable hood. High impact resistance and protects components.

Standard Features

- 180 Degree Hydraulic Platform Rotator
- 0.91 m x 1.83 m Platform Side Entry
- Platform Console Machine Status Light Panel*
- AC cable to Platform
- 5 Degree Tilt Alarm/Indicator Light
- Swing Out Engine Tray
- 12V-DC Auxiliary Power
- · Hour meter
- Interactive Display at Ground Controls
 Control ADE® Advanced Design Electronics System
- · Lifting/Tie Down Lugs
- Horn
- · Hydrostatic drive transmission
- Oscillating Axle
- Dual rated platform capacity up to 450 kg
- Platform Tool Tray

- Side entry with drop bar mid rail
- Multiple function operation
- Full proportional drive joystick control with integral thumb steer switch
- Full proportional main boom and swing joystick control
- Multiple speed control for telescope and platform rotate
- Selectable creep speed on drive / lift and swing functions
- · Load sensing system
- Engine distress warning/shut down
- Dura Tough gull-wing turntable hoods
- · Ground control selector switch with key lock
- Cast Aluminum Control Box
- JLG Skyguard active system



Standard Specifications

Power Source

• Diesel Engine Fuel Tank Capacity Deutz D2.3 L3 Stage IIIA 36.4 kW

83 L

Hydraulic Reservoir

• Hydraulic Reservoir · Auxiliary Power

136 L 12V-DC

Tyres

Standard

14 x 17.5 Foam-Filled Tyres

- 1 Includes boom wipers, cylinder bellows and console cover.
- Note: Some options may increase lead time, and some option combinations may not be available.

Accessories & Options

- 0.91 m x 2.44 m Self closing inward swing gate
- 0.91 m x 2.44 m slide bar side entry platform
- 13 mm airline to platform
- Tow Package
- Flashing Amber Beacon
- Hostile Environment Kit ¹
- · Light Package
- Platform Worklights
- Synthetic Biodegradable Hydraulic Oil
- Spark Arresting Muffler
- Skypower 7,500W generator package
- SkyWelder® Package
- SkyGlazier® Package
- PipeRack
- Euro plugs and sockets

- On-board 4,000W generator
- Soft Touch 0.91 m x 2.44 m Platform Proximity System
- · Skyguard beacon (ILOS)
- Head & Tail Lights
- Arctic package
- Generator hourmeter
- · Hydraulic Oil Cooler
- · Special paint colour
- 12 x 16.5 Foam Filled Lug Tread Tyres
- 12 x 16.5 Foam-Filled, Non-Marking Tyres
- All motion alarm
- Tow Bar
- · Container transport wheels



Performance

Working HeightWorking Outreach14.36 m10.78 m

• Swing 360 Degrees Continuous

• Platform Capacity

Restricted 450 kg Unrestricted 270 kg

Platform Rotator
 180 Degrees Hydraulic

• Dimensions:

A. Platform 0.91 m x 1.83 m
B. Overall Width 2.31 m
C. Tailswing (working condition) 0.86 m
D. Stowed Height 2.47 m
E. Stowed Length 7.57 m
F. Wheelbase 2.37 m
G. Ground Clearance 0.30 m

• Range of Articulation 130 Degrees (+70, -60)

Weight ^{1/2}
 Max. Ground Bearing Pressure ²
 Drive Speed
 Gradeability
 6,680 kg
 4.08 kg/cm²
 7.2 km/h
 45%

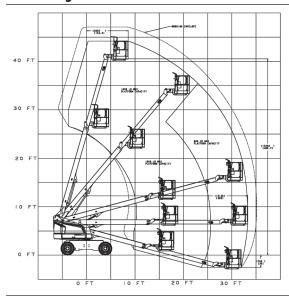
• Turning Radius

Outside 4.84 m Inside 2.0 m

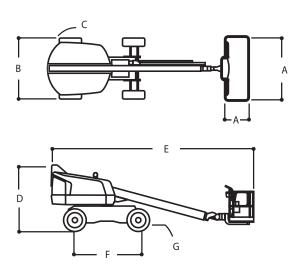


With Standard tires

Reach Diagram



Dimensions



IMPORTANT

JLG is continually researching and developing products and reserves the right to make modifications without prior notice. All data in this document is indicative. Certain options or country standards will increase weight. Specifications may change to meet country standards or with the addition of optional equipment.



Atlas STT Group

www.atlas-stt.ru

8 800 700 85 33